

Burke Town Plaza

Burke, VA

Washington-Arlington-Alexandria (DC-VA-MD-WV)



Skylar Jones Leasing Representative (410) 427-4499 sjones@kimcorealty.com







www.kimcorealty.com/110390

Skylar Jones



AERIAL



Leasing Representative | (410) 427-4499 | sjones@kimcorealty.com

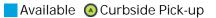




DENSITY AERIAL



Burke Town Plaza Burke, VA





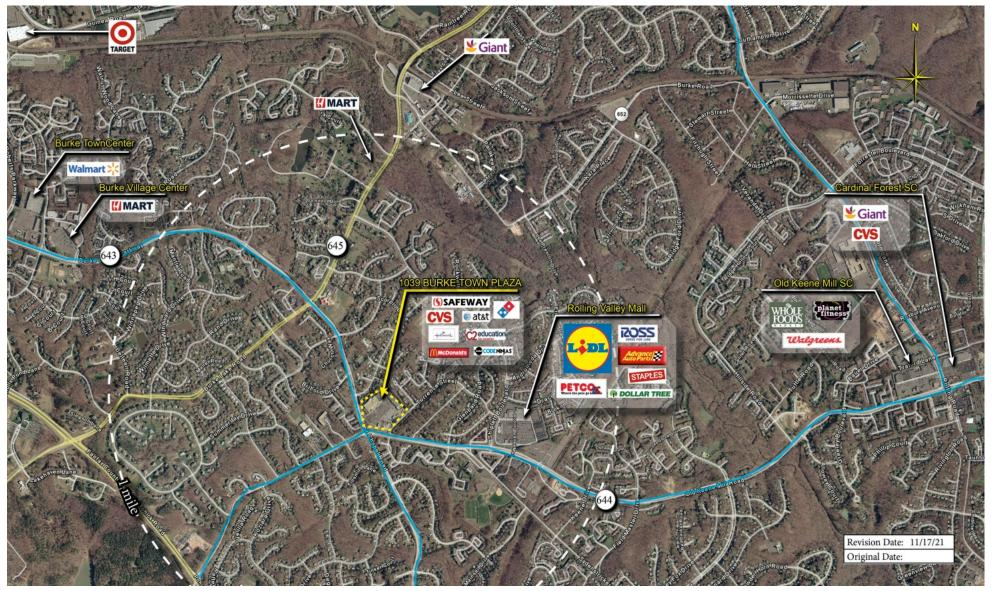


Burke Town Plaza

Burke, VA

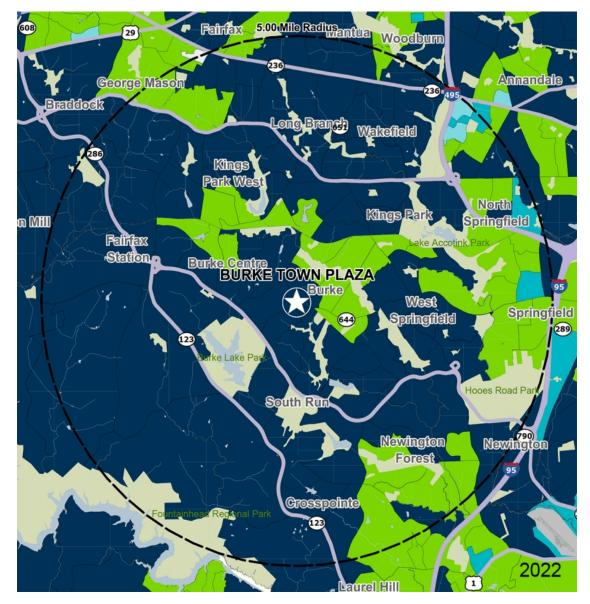
	TENANT	SQ FT		TENANT	SQ FT		TENANT	SQ FT
1	Banner's Hallmark	6,150	14	Burke Town Nails	1,310	28	Kung Fu Tea	1,400
2	Safeway	53,495	15	Burke Cigar	1,320	29	Code Ninjas	2,145
3	CVS	12,380	16	Cambridge Educational Center	2,250	30	Glory Days Grill	5,700
4	Eyecare About Eyes	1,700	17	Shammas Jewelers	700	31	Burke & Herbert Bank and Trust	2,009
5	Valley Cleaners	1,500	18	El Pueblo	2,180	32	Navy Federal Credit Union	304
6	Virginia ABC Store	3,600	19	Hunan of Burke	1,860	33	McDonald's	3,145
7	Available	650	20	Bejing Tokyo Asian Bistro	2,000	34	Booster Enterprises, Inc.	1,699
8	Calvin McGowan	875	21	AT&T	1,750	36	Available (Former Medical)	945
9	Sana's Hair Design	1,600	22	Available (Former Restaurant)	2,250	37	Famidental	1,889
10	Rafagino Restaurant	1,600	23	The Joint Chiropractic	1,280	38	KS Services	1,080
11	Elite MA Center	2,700	25	Orangetheory Fitness	2,720	39	Available	845
12	Sweet Frog Yogurt	1,240	26	Domino's Pizza	1,440	40	Fairfax Accounting and Payroll	624
13	Flowers N Ferns	1,280	27	Burke Town Barber	1,140			

Disclaimer: This site plan shows the approximate location, square footage, and configuration of the shopping center and adjacent areas, and is only illustrative of the size and relationship of the stores and common areas generally, all of which are subject to change. The showing of any names of tenants, parking spaces, square footage, curb-cuts or traffic controls shall not be deemed to be a representation or warranty that any tenants will be at the shopping center, the square footage is accurate, or that any parking spaces, curb-cuts or traffic controls do or will continue to exist. Moreover, any demographics set forth in this flyer are for illustrative purposed only and shall not be deemed a representation by Landlord or their accuracy. Availability of this property for rent is subject to prior rental or withdrawal of the property from the market at any time without notice.



COMPETITION MAP





by Block Group

Demographics

2022 ESTIMATES	1-MILE	3-MILES	5-MILES	
Population	15,795	106,000	232,919	
Daytime Pop	11,224	77,171	311,928	
Households	5,315	36,428	78,173	
Average HH Income	\$177,696	\$172,731	\$167,909	
Median HH Income	\$152,545	\$150,763	\$143,692	
Per Capita Income	\$60,120	\$59,439	\$56,741	

\$50K - \$75K

\$0K - \$50K

Average Household Income

Popstats, 4Q 2022, Trade Area Systems

\$150K and up \$100K - \$150K \$75K - \$100K





Burke Town Plaza

Old Keen Mill Rd. &Lee Chapel Rd., Burke, VA





Skylar Jones Leasing Representative (410) 427-4499 sjones@kimcorealty.com

www.kimcorealty.com/110390