

McQueen Crossings S.C.

Reno, NV Reno (NV)



Nick Freddo Leasing Representative (303) 529-0641 nfreddo@kimcorealty.com







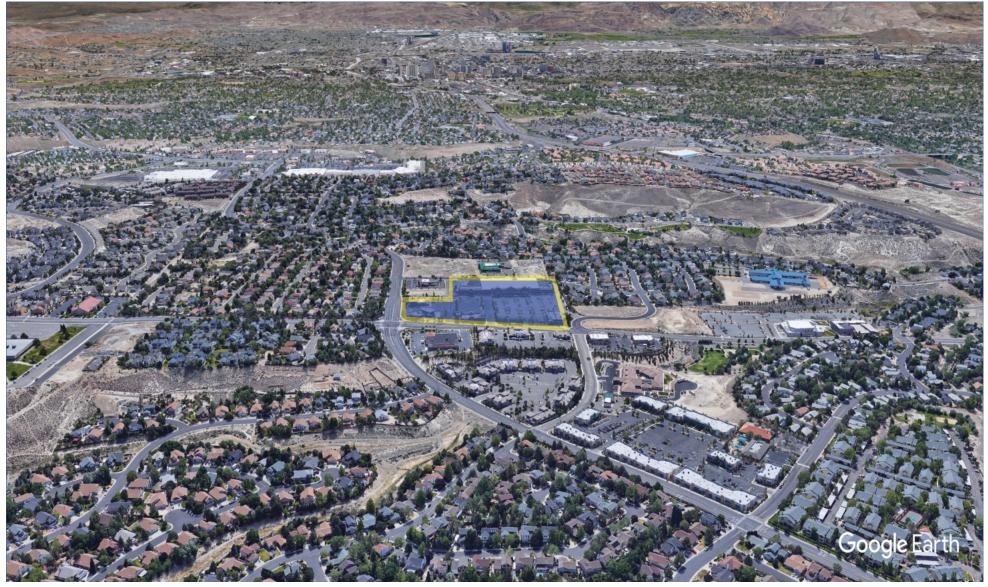
www.kimcorealty.com/116060



AERIAL







DENSITY AERIAL

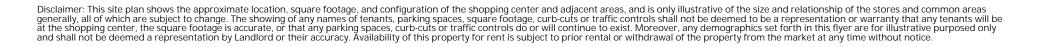


Available Non-Controlled OCurbside Pick-up

ADT'22 12,178

Mae Anne Avenue

	TENANT	SQ FT
1	Raley's	65,519
2	Inclined Burgers and Brews	1,625
3	Advantage DLS	1,300
4	Wells Fargo	1,300
5	Available	1,300
6	Sport Clips	1,300
7	Pro Nails	1,300
8	Club Pilates	1,300
9	Bobby Page Cleaners	975
10	H&R Block	1,300
11	La Victoria Coffee	1,300
12	YogaSix	1,950
13	Pizza Guys	1,300
14	Everbowl	1,300
15	Hinoki	1,300
16	Custom Physical Therapy LP	1,950
17	Bully's Sports Bar & Grill	7,000
18	Nevada Security Bank	3,000
19	Raley's Fuel	2,000
20	Pet Station	6,000
s1		



C

Kaley's

0

N 8/30/23

Unowned

ADT'22 9,419

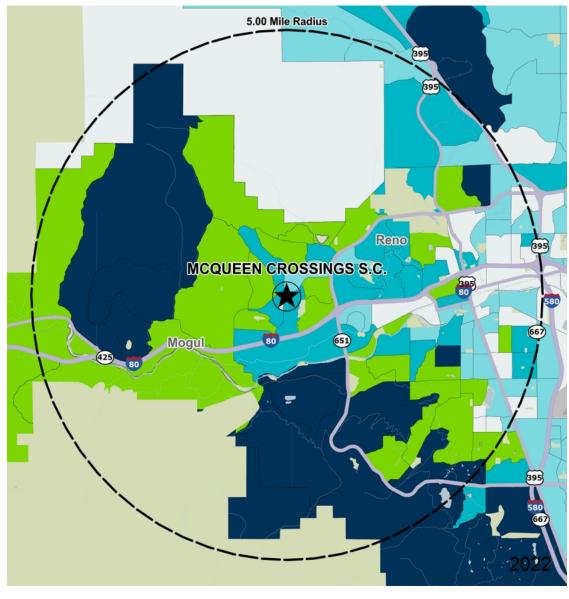
Land



COMPETITION MAP



McQueen Crossings S.C. Reno, NV



Demographics

2022 ESTIMATES	1-MILE	3-MILES	5-MILES
Population	14,990	64,626	144,277
Daytime Pop	13,842	50,766	176,300
Households	6,108	27,012	61,027
Average HH Income	\$96,764	\$105,770	\$95,311
Median HH Income	\$79,591	\$79,664	\$66,797
Per Capita Income	\$39,432	\$44,265	\$40,819

\$50K - \$75K

\$0K - \$50K

Average Household Income

Popstats, 4Q 2022, Trade Area Systems

\$150K and up \$100K - \$150K \$75K - \$100K





McQueen Crossings S.C.

Mae Anne Ave. & Robb Dr., Reno, NV





Nick Freddo Leasing Representative (303) 529-0641 nfreddo@kimcorealty.com



www.kimcorealty.com/116060