

# Mill Station

Owings Mills, MD
Baltimore-Columbia-Towson (MD)



Kevin Allen Leasing Representative (410) 427-4434 kallen@kimcorealty.com









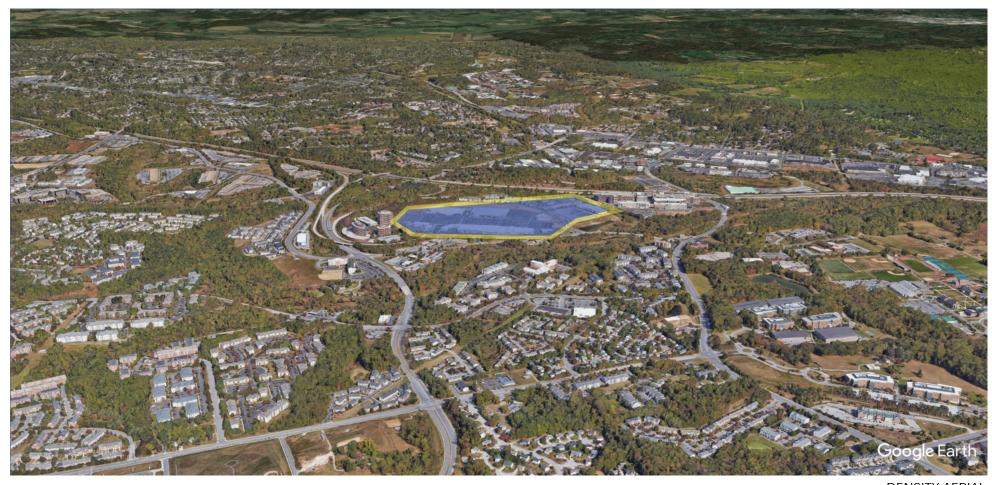
**AERIAL** 



GROSS LEASABLE AREA (GLA) 617,573 SF

PARKING SPACES 670





**DENSITY AERIAL** 



#### **Property Overview**

Mill Station is a 620,000-square foot redevelopment of the former Owings Mills Mall. Major anchors including Lowes, Costco, Giant and AMC. Within walking distance to Metro Centre multi-family development with 500+ residential units and Metro subway stop, 15 minutes to downtown Baltimore.

Available

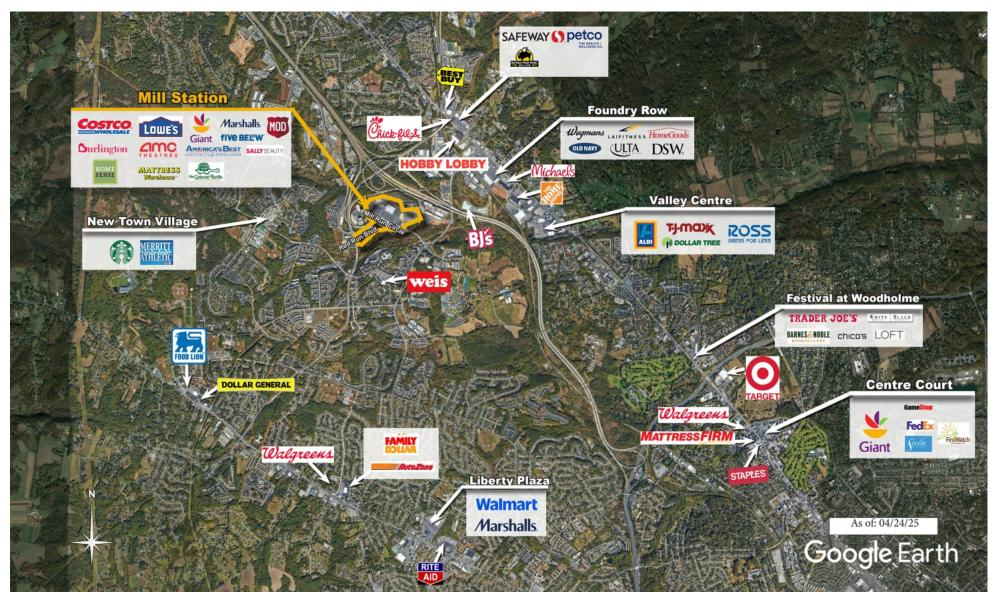




	TENANT	SQ FT		TENANT	SQ FT		TENANT	SQ FT
1	Lowe's Home Center	111,238	15	Akira Ramen	2,863	29	Volcano Hot Pot and BBQ	7,441
2	Costco	148,000	16	Crumbl	1,800	30	Red Robin	6,000
3	AMC Theatres	69,322	17	El Gran Pollo	2,000	31	Greene Turtle	7,156
4	Five Below	8,204	18	MOD Pizza	2,640	32	Takumi Japanese Restaurant	7,000
5	PetSmart	15,258	19	Mill Station Wine & Spirits	3,993	33	First Watch	3,900
6	Burlington	40,000	20	Sally Beauty Supply	2,240	34	Phoenix Physical Therapy	2,200
7	Marshalls	22,500	21	Tikka Shack	1,763	35	Boardwalk Burgers & Fries	2,227
8	HomeSense	28,000	22	Village Nail Bar	2,814	40	Sephora	7,549
9	Giant Food	66,450	23	Quickway Japanese Hibachi	1,650	41	Carolina Kitchen	1,312
10	America's Best Contacts & Eyeglasses	3,200	24	Mezeh	2,238	42	Panda Express	2,200
11	The Original Chicken Box	1,519	25	Mattress Warehouse	4,064	43	Starbucks Coffee	2,062
12	Jamba Juice	1,500	26	Navy Federal Credit Union	1,600	44	Available	8,000
13	Cinnaholic	1,200	27	THB Neighborhood Bagelry	3,100	45	Honeygrow	2,497
14	Jersey Mikes Subs	1,500	28	Red Lobster	6,000	k21	Available	7,000

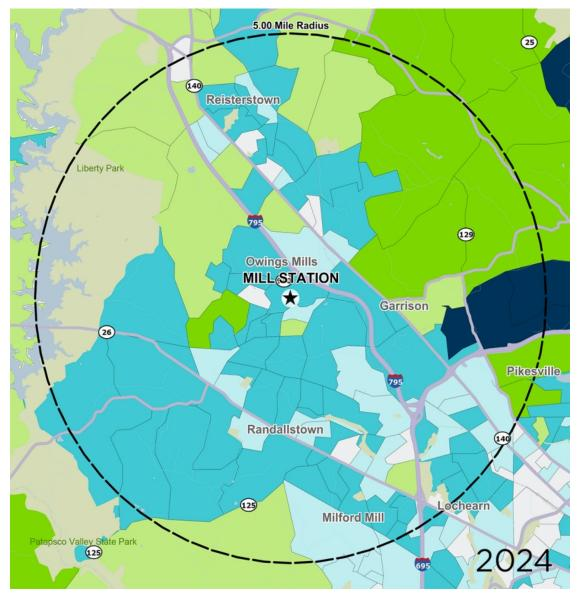
Disclaimer: This site plan shows the approximate location, square footage, and configuration of the shopping center and adjacent areas, and is only illustrative of the size and relationship of the stores and common areas generally, all of which are subject to change. The showing of any names of tenants, parking spaces, square footage, curb-cuts or traffic controls shall not be deemed to be a representation or warranty that any tenants will be at the shopping center, the square footage is accurate, or that any parking spaces, curb-cuts or traffic controls do or will continue to exist. Moreover, any demographics set forth in this flyer are for illustrative purposed only and shall not be deemed a representation by Landlord or their accuracy. Availability of this property for rent is subject to prior rental or withdrawal of the property from the market at any time without notice.





**COMPETITION MAP** 





## Demographics

2024 ESTIMATES	1-MILE	3-MILES	5-MILES	
Population	16,735	88,269	166,914	
Daytime Pop	16,801	82,594	156,360	
Households	7,623	34,423	65,444	
Average HH Income	\$111,545	\$114,831	\$122,127	
Median HH Income	\$96,565	\$94,923	\$94,913	
Per Capita Income	\$50,854	\$45,253	\$48,361	

### Average Household Income

Popstats, 4Q 2024, Trade Area Systems

\$300K and up \$200K - \$300K \$100K - \$150K \$75K - \$100K

\$150K - \$200K

< \$75K



by Block Group



## Mill Station

10300 Mill Run Circle, Owings Mills, MD













Kevin Allen Leasing Representative (410) 427-4434 kallen@kimcorealty.com

