

Mill Station

Owings Mills, MD Baltimore-Columbia-Towson (MD)



Kevin Allen Leasing Representative (410) 427-4434 kallen@kimcorealty.com







www.kimcorealty.com/116780



AERIAL




Kevin Allen Leasing Representative | (410) 427-4434 | kallen@kimcorealty.com



DENSITY AERIAL





Mill Station Owings Mills, MD

Available





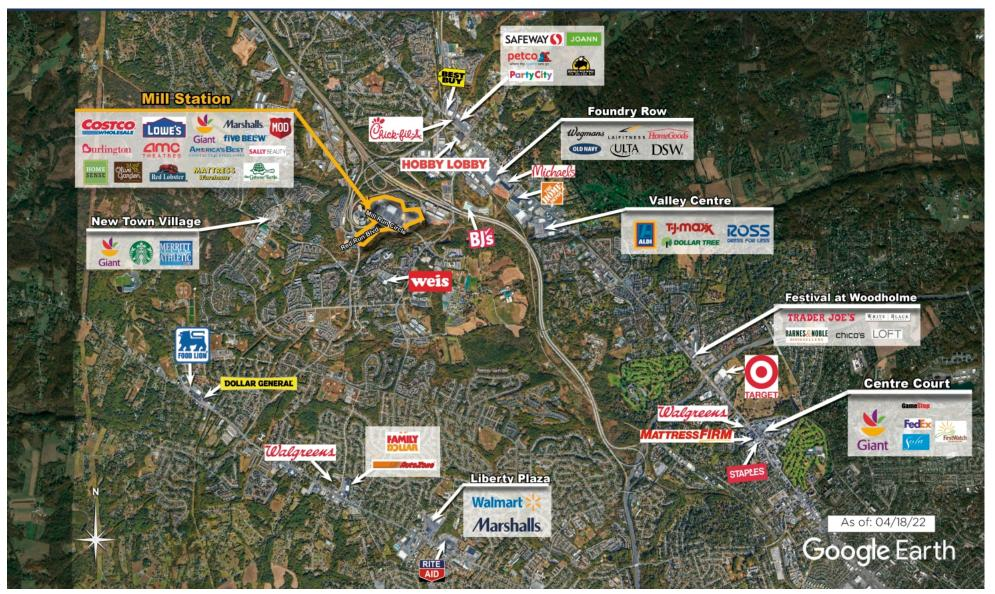
Mill Station

Owings Mills, MD

SQ FT 7,441 6,000 7,156 7,000 3,900 2,200 2,227 7,549 1,312 2,200 2,062 8,000 2,497 7,000

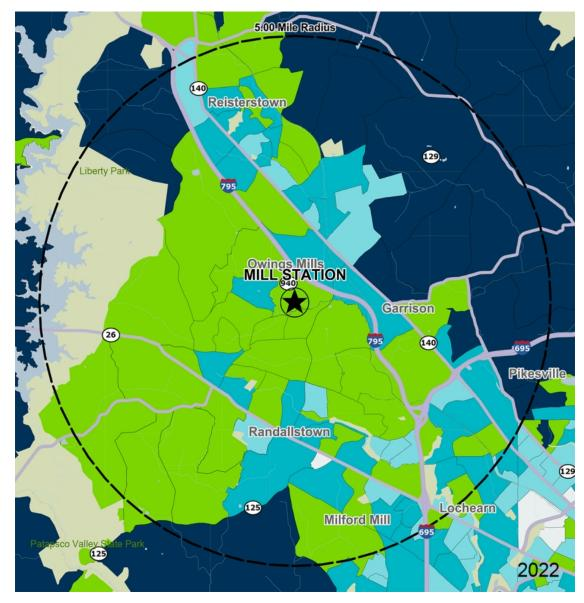
	TENANT	SQ FT		TENANT	SQ FT		TENANT
1	Lowe's Home Center	111,238	15	Akira Ramen	2,863	29	Volcano Hot Pot and BBQ
2	Costco	148,000	16	Crumbl Cookies	1,800	30	Red Robin
3	AMC Theatres	69,322	17	El Gran Pollo	2,000	31	Greene Turtle
4	Five Below	8,204	18	MOD Pizza	2,640	32	Available (Former Restaurant)
5	PetSmart	15,258	19	Mill Station Wine & Spirits	3,993	33	First Watch
6	Burlington	40,000	20	Sally Beauty Supply	2,240	34	Phoenix Physical Therapy
7	Marshalls	22,500	21	R&R Taqueria	1,763	35	Boardwalk Burgers & Fries
8	HomeSense	28,000	22	Village Nail Bar	2,814	40	Sephora
9	Giant Food	66,450	23	Quickway Japanese Hibachi	1,650	41	Carolina Kitchen
10	America's Best Contacts & Eyeglasses	3,200	24	Mezeh	2,238	42	Panda Express
11	The Original Chicken Box	1,519	25	Mattress Warehouse	4,064	43	Starbucks Coffee
12	Auntie Anne's	1,500	26	Navy Federal	1,600	44	Applebee's
13	Cinnaholic	1,200	27	THB Neighborhood Bagelry	3,100	45	Honeygrow
14	Jersey Mikes Subs	1,500	28	Red Lobster	6,000	k21	Available

Disclaimer: This site plan shows the approximate location, square footage, and configuration of the shopping center and adjacent areas, and is only illustrative of the size and relationship of the stores and common areas generally, all of which are subject to change. The showing of any names of tenants, parking spaces, square footage, curb-cuts or traffic controls shall not be deemed to be a representation or warranty that any tenants will be at the shopping center, the square footage is accurate, or that any parking spaces, curb-cuts or traffic controls do or will continue to exist. Moreover, any demographics set forth in this flyer are for illustrative purposed only and shall not be deemed a representation by Landlord or their accuracy. Availability of this property for rent is subject to prior rental or withdrawal of the property from the market at any time without notice.



COMPETITION MAP





by Block Group

Demographics

2022 ESTIMATES	1-MILE	3-MILES	5-MILES
Population	17,685	87,364	167,825
Daytime Pop	19,428	85,019	163,377
Households	8,023	34,748	66,618
Average HH Income	\$106,398	\$105,387	\$110,172
Median HH Income	\$93,430	\$87,359	\$85,656
Per Capita Income	\$48,289	\$42,632	\$44,396

\$50K - \$75K

\$0K - \$50K

Average Household Income

Popstats, 4Q 2022, Trade Area Systems

\$150K and up \$100K - \$150K \$75K - \$100K





Mill Station

10300 Mill Run Circle, Owings Mills, MD







Kevin Allen Leasing Representative (410) 427-4434 kallen@kimcorealty.com

