

# River Oaks Shopping Center

Houston, TX
Houston-The Woodlands-Sugar Land (TX)



Ali Runkel
Leasing Representative
(713) 868-6550
arunkel@kimcorealty.com









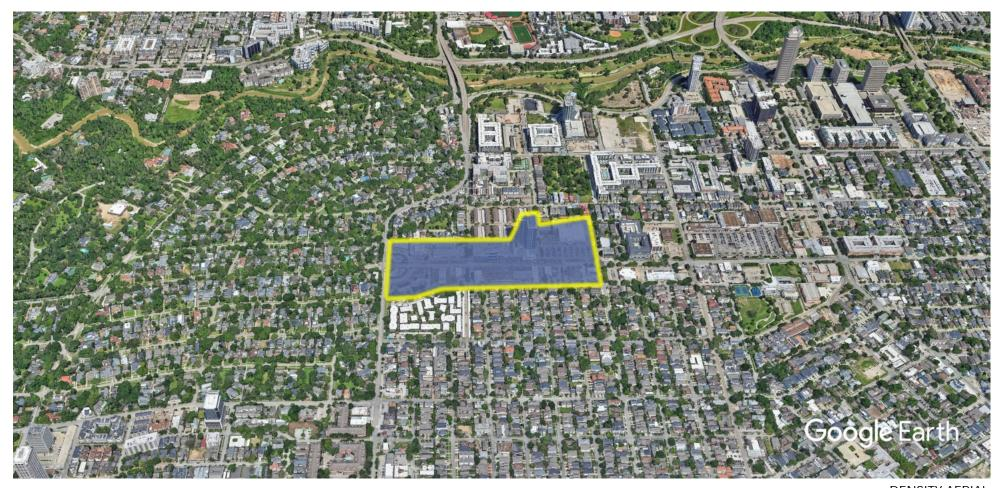




GROSS LEASABLE AREA (GLA)	338,701 SF

PARKING SPACES	1.019
I AIRIKII NO SI AIGES	1,017





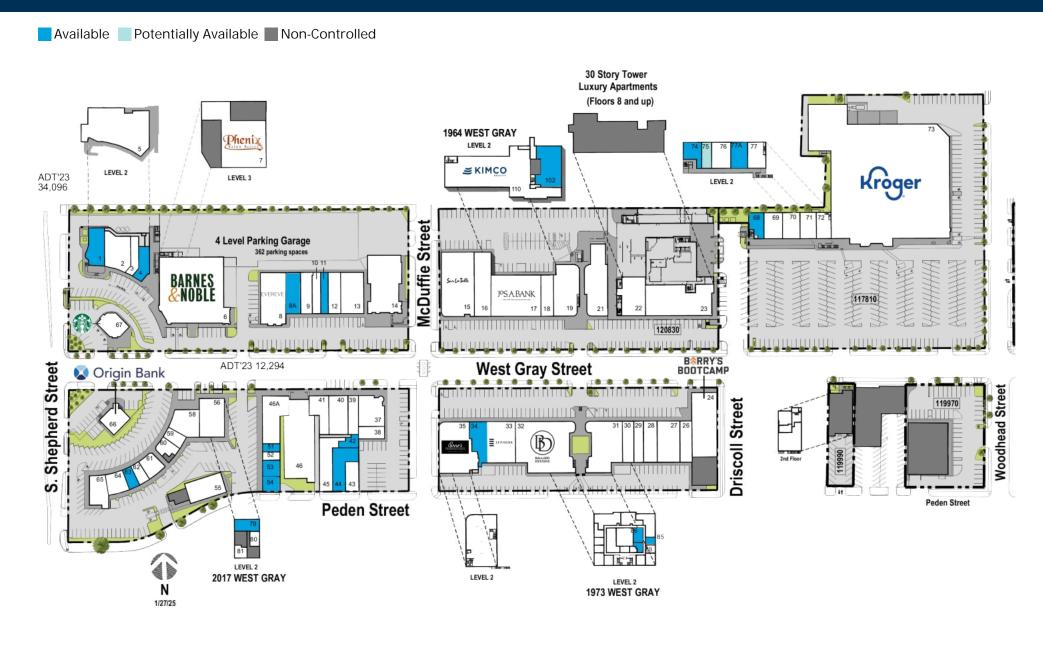
**DENSITY AERIAL** 



#### **Property Overview**

River Oaks is an open-air specialty shopping center with over 330,000 square feet serving many of Houston's most affluent neighborhoods. The center is positioned between three major offices parks (CBD, Uptown and Greenway Plaza). River Oaks enjoys a wide variety of local and national retailers, upscale restaurants and entertainment. The Driscoll at River Oaks, a luxury residential tower, is home to Zanti Italian Cucina with available ground-floor retail and restaurant spaces totaling 11,000+SF.

Houston, TX





### River Oaks Shopping Center

Houston, TX

	TENANT	SQ FT		TENANT	SQ FT		TENANT	SQ FT		TENANT	SQ FT
1	Available	2,368	21	Brasserie 19	5,553	43	Marfreless	2,694	67	Starbucks Coffee Company	1,957
2	Kelsey Seybold Clinic	3,460	22	Maison Chinoise	3,746	44	Available	2,878	68	Available	1,318
3	V's Barbershop	1,257	23	Zanti Cucina Italiana	8,181	45	The Texas Gallery	3,077	69	Chalet Spirits	1,850
4	Available (Former Hair Salon)	1,440	24	Barry's Bootcamp	6,218	46	River Oaks Theater	12,414	70	Restore Hyper Wellness + []	1,750
5	Kelsey Seybold Clinic	12,538	26	Beverly Hills Rejuvenation Center	1,920	46A	Leo's River Oaks	3,739	71	Cost Cutters	1,600
6	Barnes & Noble	33,179	27	White House / Black Market	3,549	51	Available	560	72	PostNet	1,400
7	Phenix Salon Suites	6,734	28	J. McLaughlin	2,179	52	Houston Lash Boutique	560	73	Kroger	55,670
8	Evereve	5,109	29	The Mad Potter	1,520	53	Available	1,120	74	Available	1,445
8A	Available	2,074	30	Sense Pilates	1,840	54	Available	1,063	75	Classic Alterations	1,000
9	Heyday Skincare	2,057	31	Cocody	6,198	55	Izakaya WA	3,000	76	Nail Time	1,800
10	The Style Concierge	1,350	32	Ballard Designs	10,885	56	Lenscrafters	3,545	77	Seviin Cosmetics	1,750
11	Available	1,200	33	Sephora	4,500	58	Pizzana	2,840	77A	Available	1,682
12	Fleet Feet Sports	2,000	34	Available	2,240	59	Macaron by Patisse	912	78	Available	825
13	Chico's	3,650	35	Perry's Steakhouse & Grille	12,288	60	Marble Slab Creamery	1,048	80	Torofino Trading LLC	521
14	Goode Company Kitchen and Car	ntin∄a480	37	Steinway Piano Gallery	3,017	61	Clorinda Antinori Italian Shoe	1,362	81	5 plus 8	1,510
15	Sur La Table	8,125	38	Eklektic Jewelry Studio	1,238	62	Sunglass Hut International	800	85	Available	282
16	J. Jill	4,186	39	French Cuff Boutique	1,523	63	Available	790	86	Available	569
17	Jos. A. Bank	7,691	40	Epicure Bakery	2,904	64	Hemline	1,475	88	Available	288
18	The Antiquarium	2,000	41	Ryde	2,272	65	la Madeleine Cuisine	2,213	102	Available	3,772
19	Hudson House	4,644	42	Available	589	66	Origin Bank	1,927	110	Kimco Realty Corp	12,766

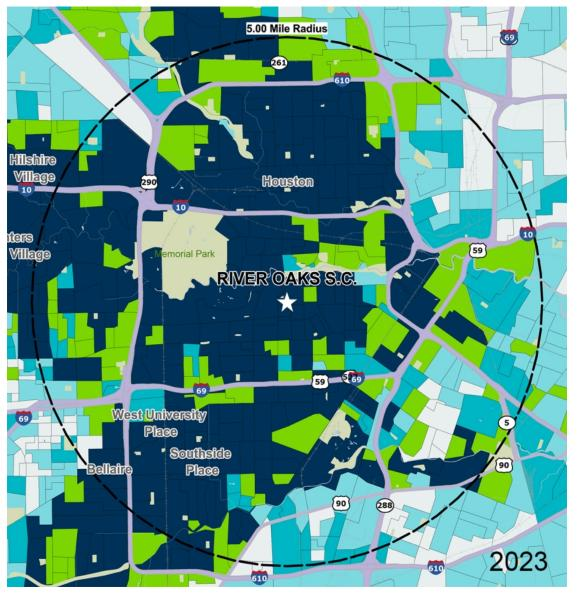
Disclaimer: This site plan shows the approximate location, square footage, and configuration of the shopping center and adjacent areas, and is only illustrative of the size and relationship of the stores and common areas generally, all of which are subject to change. The showing of any names of tenants, parking spaces, square footage, curb-cuts or traffic controls shall not be deemed to be a representation or warranty that any tenants will be at the shopping center, the square footage is accurate, or that any parking spaces, curb-cuts or traffic controls do or will continue to exist. Moreover, any demographics set forth in this flyer are for illustrative purposed only and shall not be deemed a representation by Landlord or their accuracy. Availability of this property for rent is subject to prior rental or withdrawal of the property from the market at any time without notice.





**COMPETITION MAP** 





## **Demographics**

2023 ESTIMATES	1-MILE	3-MILES	5-MILES
Population	29,874	202,909	499,405
Daytime Pop	29,708	597,158	1,215,656
Households	16,543	108,096	237,875
Average HH Income	\$198,705	\$184,923	\$164,372
Median HH Income	\$136,170	\$125,067	\$103,930
Per Capita Income	\$110,742	\$99,841	\$79,641

#### Average Household Income

Popstats, 4Q 2023, Trade Area Systems

\$150K and up

\$50K - \$75K \$0K - \$50K

\$75K - \$100K

\$100K - \$150K



by Block Group



# River Oaks Shopping Center

W Gray St. & Shepherd Dr., Houston, TX













Ali Runkel Leasing Representative (713) 868-6550 arunkel@kimcorealty.com

