

Village Green Center

Wellington, FL Miami-Fort Lauderdale-Pompano Beach (FL)



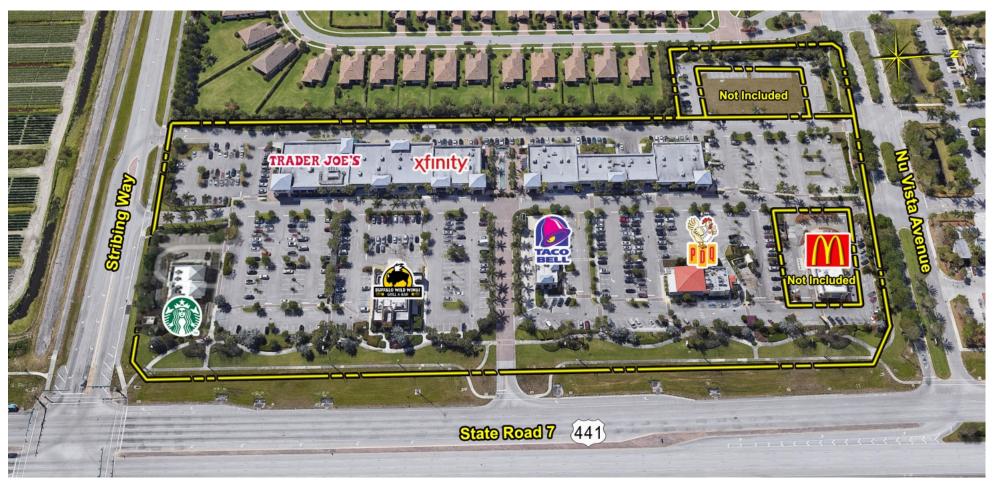
Edmee Morin Leasing Representative (248) 592-6308 emorin@kimcorealty.com







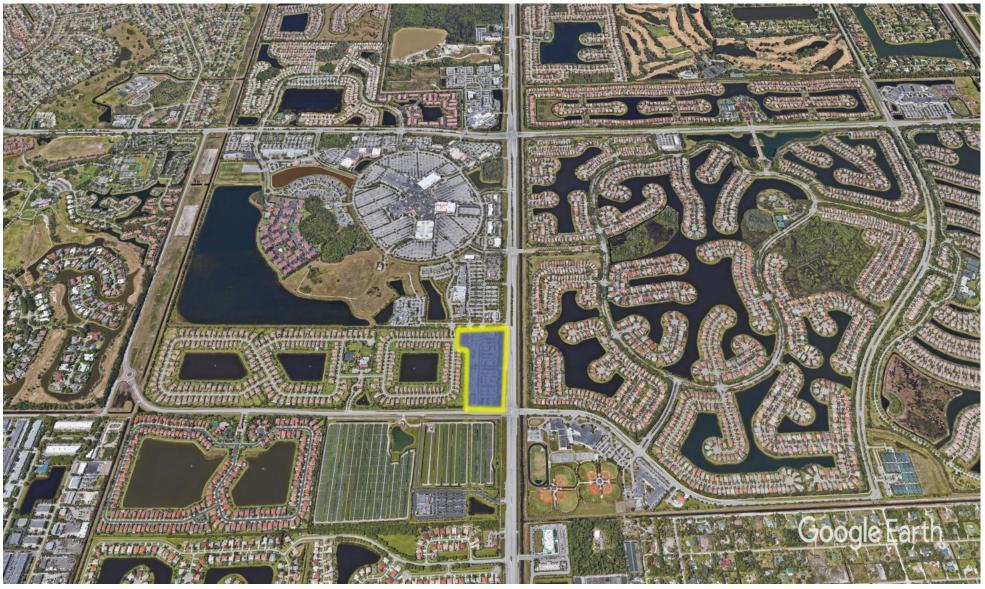
www.kimcorealty.com/118200



AERIAL







DENSITY AERIAL



SQ FT 12,500

3,500

2,817

3,429

5,233

2,347

3,500

1.846

1.958

1,387

1,550

1.750

3,118

7,500

3,850

2,100

4,000

2.368

2,270

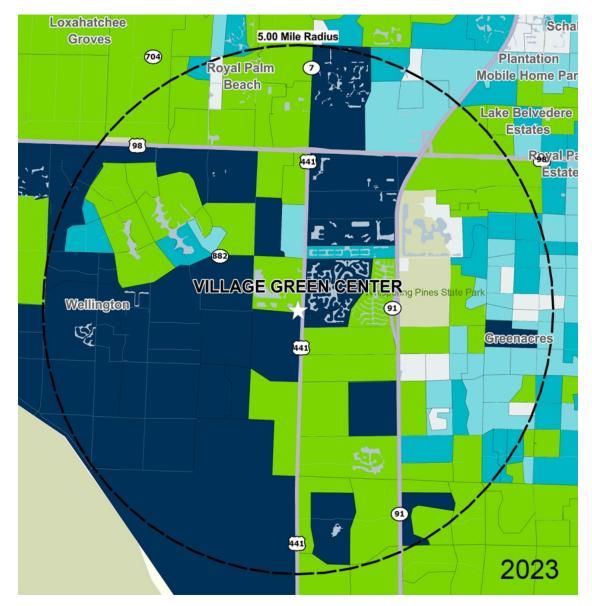
TENANT

Village Green Center Wellington, FL

Potentially Available Non-Controlled



Disclaimer: This site plan shows the approximate location, square footage, and configuration of the shopping center and adjacent areas, and is only illustrative of the size and relationship of the stores and common areas generally, all of which are subject to change. The showing of any names of tenants, parking spaces, square footage, curb-cuts or traffic controls shall not be deemed to be a representation or warranty that any tenants will be at the shopping center, the square footage is accurate, or that any parking spaces, curb-cuts or traffic controls do or will continue to exist. Moreover, any demographics set forth in this flyer are for illustrative purposed only and shall not be deemed a representation by Landlord or their accuracy. Availability of this property for rent is subject to prior rental or withdrawal of the property from the market at any time without notice.



Demographics

2023 ESTIMATES	1-MILE	3-MILES	5-MILES
Population	9,287	64,696	204,673
Daytime Pop	7,501	54,632	163,545
Households	3,018	23,130	75,324
Average HH Income	\$173,320	\$141,534	\$113,380
Median HH Income	\$142,291	\$108,822	\$80,082
Per Capita Income	\$56,444	\$50,769	\$41,985

\$50K - \$75K \$0K - \$50K

Average Household Income

Popstats, 4Q 2023, Trade Area Systems

\$150K and up \$100K - \$150K \$75K - \$100K





Village Green Center State Road 7 & Stirbling Way, Wellington, FL





Edmee Morin Leasing Representative (248) 592-6308 emorin@kimcorealty.com



www.kimcorealty.com/118200